


STATE OF OKLAHOMA OFFICE OF THE STATE AUDITOR & INSPECTOR

M N G

OKLAHOMA HORSE RACING COMMISSION STATISTICAL AUDIT REPORT OF GAMING OPERATIONS

BLUE RIBBON DOWNS RACINO, WILL ROGERS DOWNS AND REMINGTON PARK MAY 2006



JEFF A. McMahan, CFE Oklahoma State Auditor & Inspector OKLAHOMA HORSE RACING COMMISSION
STATISTICAL REPORT OF GAMING OPERATIONS
BLUE RIBBON DOWNS RACINO, WILL ROGERS DOWNS
AND REMINGTON PARK
MAY 2006

This publication is printed and issued by the State Auditor and Inspector as authorized by 74 O.S. 2001, § 212 and 74 O.S. 2001, § 3105. Forty copies have been prepared and distributed at a cost of \$81.95. Copies have been deposited with the Publications Clearinghouse of the Oklahoma Department of Libraries.



Jeff A. McMahan State Auditor and Inspector

June 13, 2006

TO THE MEMBERS OF THE OKLAHOMA HORSE RACING COMMISSION

Transmitted herewith is the Statistical Report of Gaming Operations for Blue Ribbon Downs Racino, Will Rogers Downs and Remington Park for the month of May 2006, which is the result of our monitoring and data accumulation.

We wish to take this opportunity to express our appreciation for the assistance and cooperation extended to our office during this time.

The Office of the State Auditor and Inspector is committed to serve the public interest by providing independent oversight by issuing reports that serve as a management tool to the state. Our goal is to ensure a government, which is accountable to the people of the State of Oklahoma.

Sincerely,

JEFF A. McMAHAN, CFE State Auditor and Inspector

OKLAHOMA HORSE RACING COMMISSION STATISTICAL REPORT OF GAMING OPERATIONS BLUE RIBBON DOWNS RACINO, WILL ROGERS DOWNS AND REMINGTON PARK FOR THE MONTH OF MAY 2006

TABLE OF CONTENTS

	Page
STATE AUDITOR AND INSPECTOR LETTER	
STATISTICAL REPORT OF GAMING OPERATIONS	Ę



Jeff A. McMahan State Auditor and Inspector

TO THE MEMBERS OF THE OKLAHOMA HORSE RACING COMMISSION

We compiled the information presented in this report from the statistical data obtained from the gaming vendors and licensees located at Blue Ribbon Downs Racino, Will Rogers Downs and Remington Park for the month of May 2006.

We were not engaged to perform an audit in accordance with generally accepted auditing standards, the objective of which would be the expression of an opinion on specified elements or accounts. Accordingly, we do not express such an opinion. This report relates only to the procedures specified above and does not extend to any financial statements of the racetracks or racinos taken as a whole.

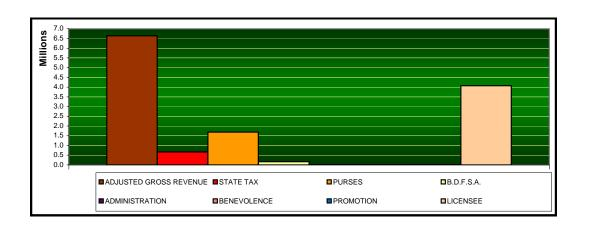
In planning and performing these procedures, we considered the internal control structure of the gaming departments; however, our procedures were substantially less in scope than the procedures we would have applied if we had been engaged to express an opinion on the internal controls. Accordingly, we do not express an opinion on their internal control structure.

Sincerely,

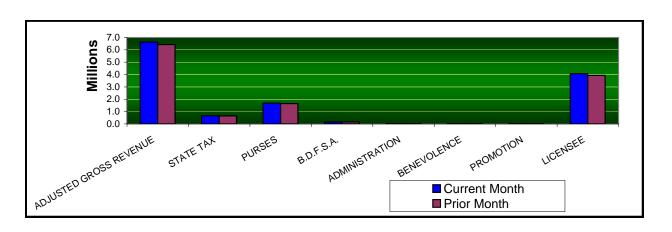
State Auditor and Inspector

June 8, 2006

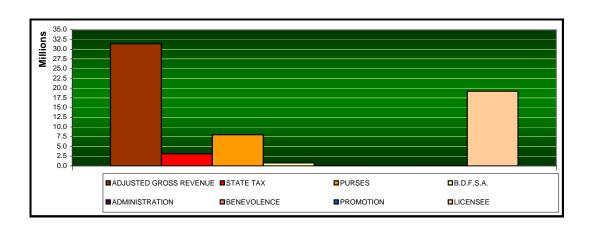
	<u>TOTAL</u>	BLUE RIBBON <u>DOWNS</u>	WILL ROGERS <u>DOWNS</u>	REMINGTON PARK
Gaming Days This Month	93	31	31	31
Opening Date	00	10/17/05	12/09/05	11/21/05
Adjusted Gross Revenue	\$6,640,571.92	\$572,323.67	\$1,101,272.11	<u>\$4,966,976.14</u>
State Tax				
Higher Education Trust Fund	79,686.87	6,867.88	13,215.27	59,603.72
Education Reform	584,370.35	50,364.49	96,911.95	437,093.91
Purse Fund				
<u>Purses</u>				
Thoroughbred	825,993.46	56,981.98	109,645.40	659,366.08
Quarterhorse	760,056.86	56,981.98	109,645.40	593,429.48
Paint & Appaloosa	102,964.91	12,662.66	24,365.65	65,936.60
Breeding Development Fund				
Special Account				
Thoroughbred	83,999.33	5,794.78	11,150.38	67,054.17
Quarterhorse	77,293.92	5,794.78	11,150.38	60,348.76
Paint & Appaloosa	10,471.01	1,287.73	2,477.86	6,705.42
<u>Administration</u>				
Thoroughbred	9,333.25	643.86	1,238.93	7,450.46
Quarterhorse	8,588.21	643.86	1,238.93	6,705.42
Paint & Appaloosa	1,163.45	143.08	275.32	745.05
<u>Benevolence</u>				
Thoroughbred	4,666.63	321.93	619.47	3,725.23
Quarterhorse	4,294.11	321.93	619.47	3,352.71
Paint & Appaloosa	581.72	71.54	137.66	372.52
<u>Promotions</u>				
Thoroughbred	9,333.25	643.86	1,238.93	7,450.46
Quarterhorse	8,588.21	643.86	1,238.93	6,705.42
Paint & Appaloosa	1,163.45	143.08	275.32	745.05
Licensee	\$4,068,022.93	\$372,010.39	\$715,826.86	\$2,980,185.68



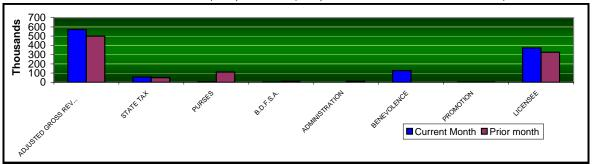
	TOTAL	PRIOR MONTH	% <u>CHANGE</u>	PRIOR YEAR	% CHANGE
Gaming Days	93	90	3.33%	0	0.00%
Opening Date					
Adjusted Gross Revenue	\$6,640,571.92	\$6,429,402.04	3.28%	\$0.00	0.00%
State Tax					
Higher Education Trust Fund	79,686.87	77,152.82	3.28%	0.00	0.00
Education Reform	584,370.35	565,787.38	3.28%	0.00	0.00
B 5 1					
Purse Fund Purses					
Thoroughbred	825,993.46	806,789.16	2.38%	0.00	0.00
Quarterhorse	760,056.86	740,124.44	2.69%	0.00	0.00
Paint & Appaloosa	102,964.91	97,807.38	5.27%	0.00	0.00
Breeding Development Fund					
Special Account					
Thoroughbred	83,999.33	82,046.35	2.38%	0.00	0.00
Quarterhorse	77,293.92	75,266.89	2.69%	0.00	0.00
Paint & Appaloosa	10,471.01	9,946.51	5.27%	0.00	0.00
<u>Administration</u>					
Thoroughbred	9,333.25	9,116.26	2.38%	0.00	0.00
Quarterhorse	8,588.21	8,362.98	2.69%	0.00	0.00
Paint & Appaloosa	1,163.45	1,105.16	5.27%	0.00	0.00
<u>Benevolence</u>					
Thoroughbred	4,666.63	4,558.13	2.38%	0.00	0.00
Quarterhorse	4,294.11	4,181.49	2.69%	0.00	0.00
Paint & Appaloosa	581.72	552.60	5.27%	0.00	0.00
<u>Promotions</u>					
Thoroughbred	9,333.25	9,116.26	2.38%	0.00	0.00
Quarterhorse	8,588.21	8,362.98	2.69%	0.00	0.00
Paint & Appaloosa	1,163.45	1,105.16	5.27%	0.00	0.00
Licensee	\$4,068,022.93	\$3,928,020.09	3.56%	\$0.00	0.00%



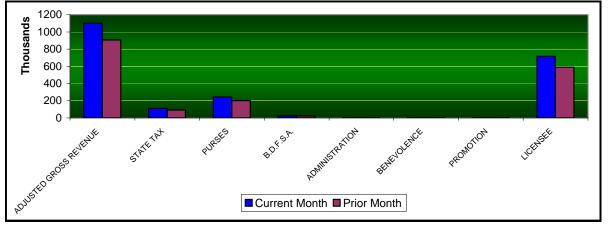
		BLUE RIBBON	WILL ROGERS	REMINGTON
	TOTAL	DOWNS	DOWNS	PARK
Gaming Days This Year	453	151	151	151
Opening Date		10/17/05	12/09/05	11/21/05
Adjusted Gross Revenue	\$31,411,910.41	<u>\$2,353,195.04</u>	<u>\$4,434,150.55</u>	\$24,624,564.82
State Tax				
Higher Education Trust Fund	376,935.80	28,238.34	53,202.68	295,494.78
Education Reform	2,764,195.86	207,081.17	390,152.98	2,166,961.71
Purse Fund				
<u>Purses</u>				
Thoroughbred	3,944,616.94	234,289.99	441,415.97	3,268,910.98
Quarterhorse	3,617,725.86	234,289.99	441,415.97	2,942,019.90
Paint & Appaloosa	477,047.98	52,064.44	98,092.45	326,891.09
Breeding Development Fund				
Special Account				
Thoroughbred	401,147.48	23,826.10	44,889.76	332,431.62
Quarterhorse	367,904.33	23,826.10	44,889.76	299,188.47
Paint & Appaloosa	48,513.35	5,294.68	9,975.51	33,243.16
<u>Administration</u>				
Thoroughbred	44,571.92	2,647.34	4,987.74	36,936.84
Quarterhorse	40,878.24	2,647.34	4,987.74	33,243.16
Paint & Appaloosa	5,390.38	588.30	1,108.39	3,693.69
<u>Benevolence</u>				
Thoroughbred	22,285.97	1,323.67	2,493.88	18,468.42
Quarterhorse	20,439.13	1,323.67	2,493.88	16,621.58
Paint & Appaloosa	2,695.19	294.15	554.19	1,846.85
<u>Promotions</u>				
Thoroughbred	44,568.92	2,647.34	4,984.74	36,936.84
Quarterhorse	40,875.24	2,647.34	4,984.74	33,243.16
Paint & Appaloosa	5,390.38	588.30	1,108.39	3,693.69
Licensee	\$19,186,727.44	\$1,529,576.78	\$2,882,411.78	\$14,774,738.88



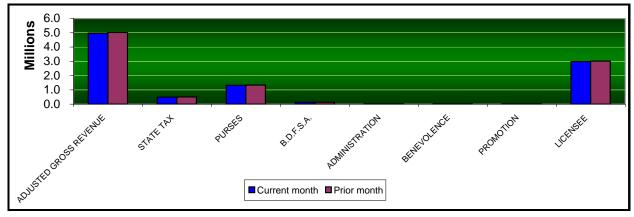
Gaming Days	31	MONTH 30	<u>CHANGE</u> 3.33%	<u>YEAR</u> 0	0.00%
Opening Date	10/17/2005				
Adjusted Gross Revenue	\$572,323.67	\$501,405.59	14.14%	\$0.00	0.00%
State Tax					
Higher Education Trust Fund	6,867.88	6,016.87	14.14%	0.00	0.00
Education Reform	50,364.49	44,123.69	14.14%	0.00	0.00
Purse Fund					
Purses					
Thoroughbred	56,981.98	49,921.20	14.14%	0.00	0.00
Quarterhorse	56,981.98	49,921.20	14.14%	0.00	0.00
Paint & Appaloosa	12,662.66	11,093.60	14.14%	0.00	0.00
Breeding Development Fund	,	,			
Special Account					
Thoroughbred	5,794.78	5,076.73	14.14%	0.00	0.00
Quarterhorse	5,794.78	5,076.73	14.14%	0.00	0.00
Paint & Appaloosa	1,287.73	1,128.16	14.14%	0.00	0.00
Administration					
Thoroughbred	643.86	564.08	14.14%	0.00	0.00
Quarterhorse	643.86	564.08	14.14%	0.00	0.00
Paint & Appaloosa	143.08	125.35	14.14%	0.00	0.00
Benevolence					
Thoroughbred	321.93	282.04	14.14%	0.00	0.00
Quarterhorse	321.93	282.04	14.14%	0.00	0.00
Paint & Appaloosa	71.54	62.68	14.14%	0.00	0.00
<u>Promotions</u>					
Thoroughbred	643.86	564.08	14.14%	0.00	0.00
Quarterhorse	643.86	564.08	14.14%	0.00	0.00
Paint & Appaloosa	143.08	125.35	14.14%	0.00	0.00
Licensee	\$372,010.39	\$325,913.63	14.14%	\$0.00	0.00%



Will Rogers Downs	CURRENT MONTH	PRIOR MONTH	% CHANGE	PRIOR YEAR	% CHANGE
Gaming Days Opening Date	31 12/09/05	30	3.33%	0	0.00%
Adjusted Gross Revenue	\$1,101,272.11	\$906,171.91	21.53%	\$0.00	0.00%
State Tax					
Higher Education Trust Fund	13,215.27	10,874.06	21.53%	0.00	0.00
Education Reform	96,911.95	79,743.13	21.53%	0.00	0.00
Purse Fund					
<u>Purses</u>					
Thoroughbred	109,645.40	90,220.75	21.53%	0.00	0.00
Quarterhorse	109,645.40	90,220.75	21.53%	0.00	0.00
Paint & Appaloosa	24,365.65	20,049.06	21.53%	0.00	0.00
Breeding Development Fund					
Special Account					
Thoroughbred	11,150.38	9,174.99	21.53%	0.00	0.00
Quarterhorse	11,150.38	9,174.99	21.53%	0.00	0.00
Paint & Appaloosa	2,477.86	2,038.89	21.53%	0.00	0.00
<u>Administration</u>					
Thoroughbred	1,238.93	1,019.44	21.53%	0.00	0.00
Quarterhorse	1,238.93	1,019.44	21.53%	0.00	0.00
Paint & Appaloosa	275.32	226.54	21.53%	0.00	0.00
<u>Benevolence</u>					
Thoroughbred	619.47	509.72	21.53%	0.00	0.00
Quarterhorse	619.47	509.72	21.53%	0.00	0.00
Paint & Appaloosa	137.66	113.27	21.53%	0.00	0.00
<u>Promotions</u>					
Thoroughbred	1,238.93	1,019.44	21.53%	0.00	0.00
Quarterhorse	1,238.93	1,019.44	21.53%	0.00	0.00
Paint & Appaloosa	275.32	226.54	21.53%	0.00	0.00
Licensee	\$715,826.86	\$589,011.74	21.53%	\$0.00	0.00%



Remington Park	CURRENT	PRIOR	%	PRIOR	%
Gaming Days	<u>MONTH</u> 31	<u>MONTH</u> 30	<u>CHANGE</u> 3.33%	<u>YEAR</u> 0	0.00%
Opening Days	11/21/05	30	3.3370	O	0.0070
Opening Date	11/21/00				
Adjusted Gross Revenue	\$4,966,976.14	\$5,021,824.54	-1.09%	\$0.00	0.00%
State Tax					
Higher Education Trust Fund	59,603.72	60,261.89	-1.09%	0.00	0.00
Education Reform	437,093.91	441,920.56	-1.09%	0.00	0.00
Purse Fund					
_ Purses					
Thoroughbred	659,366.08	666,647.21	-1.09%	0.00	0.00
Quarterhorse	593,429.48	599,982.49	-1.09%	0.00	0.00
Paint & Appaloosa	65,936.60	66,664.72	-1.09%	0.00	0.00
Breeding Development Fund	•	,			
Special Account					
Thoroughbred	67,054.17	67,794.63	-1.09%	0.00	0.00
Quarterhorse	60,348.76	61,015.17	-1.09%	0.00	0.00
Paint & Appaloosa	6,705.42	6,779.46	-1.09%	0.00	0.00
<u>Administration</u>					
Thoroughbred	7,450.46	7,532.74	-1.09%	0.00	0.00
Quarterhorse	6,705.42	6,779.46	-1.09%	0.00	0.00
Paint & Appaloosa	745.05	753.27	-1.09%	0.00	0.00
<u>Benevolence</u>					
Thoroughbred	3,725.23	3,766.37	-1.09%	0.00	0.00
Quarterhorse	3,352.71	3,389.73	-1.09%	0.00	0.00
Paint & Appaloosa	372.52	376.65	-1.10%	0.00	0.00
<u>Promotions</u>					
Thoroughbred	7,450.46	7,532.74	-1.09%	0.00	0.00
Quarterhorse	6,705.42	6,779.46	-1.09%	0.00	0.00
Paint & Appaloosa	745.05	753.27	-1.09%	0.00	0.00
Licensee	\$2,980,185.68	\$3,013,094.72	-1.09%	\$0.00	0.00%





OFFICE OF THE STATE AUDITOR & INSPECTOR 2300 NORTH LINCOLN BOULEVARD, ROOM 100 OKLAHOMA CITY, OKLAHOMA 73105-4896 405-521-3495

WWW.SAI.STATE.OK.US